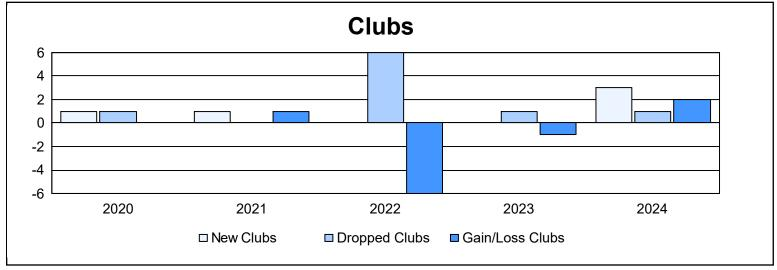
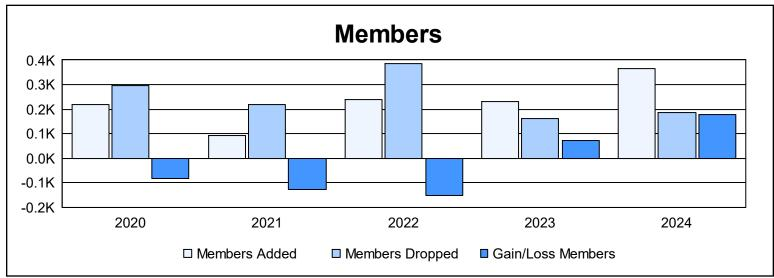
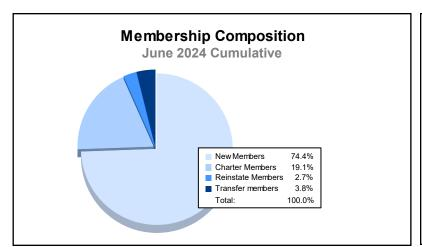
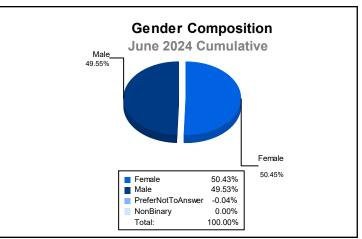
District LD 7 As of June 2024 Cumulative

Year	New Clubs	Dropped Clubs	Gain/ Loss Clubs	New Members	Charter Members	Reinstate Members	Transfer Members	Total Member Added	Total Members Dropped	Gain/ Loss Members
2019-2020	1	1	0	179	23	5	10	217	298	-81
2020-2021	1	0	1	55	28	5	3	91	218	-127
2021-2022	0	6	-6	144	16	61	16	237	387	-150
2022-2023	0	1	-1	210	4	8	9	231	160	71
2023-2024	3	1	2	273	70	10	14	367	188	179
Average	1	2	-1	172	28	18	10	229	250	-22









MBR0065 Page 2 of 2 8/14/2024 5:23:01PM